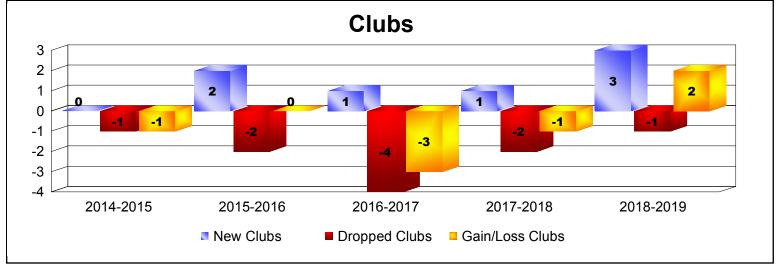
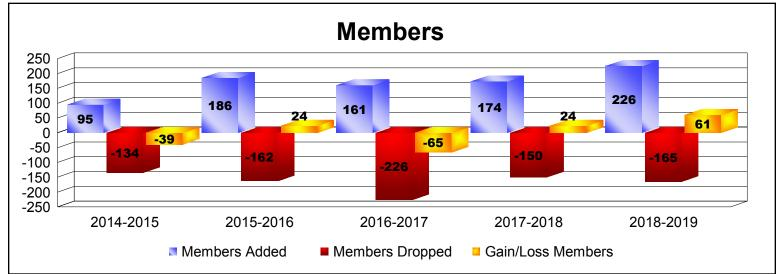
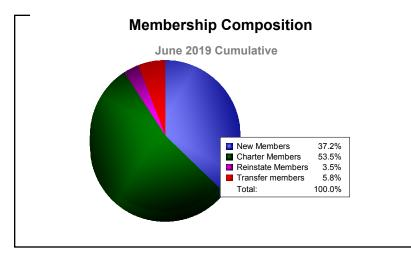
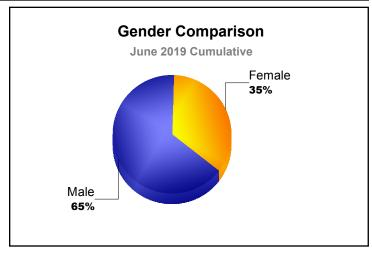
District U 1 QUEBEC As of June 2019 Cumulative

Year	New Clubs	Dropped Clubs	Gain/ Loss Clubs	New Members	Charter Members	Reinstate Members	Transfer Members	Total Member Added	Total Members Dropped	Gain/ Loss Members
2014-2015	0	-1	-1	84	4	7	0	95	-134	-39
2015-2016	2	-2	0	77	76	22	11	186	-162	24
2016-2017	1	-4	-3	104	39	7	11	161	-226	-65
2017-2018	1	-2	-1	133	24	13	4	174	-150	24
2018-2019	3	-1	2	84	121	8	13	226	-165	61
Average	1	-2	-1	96	53	11	8	168	-167	1









MBR0065 Page 1 of 1 10/3/2019 3:07:32PM